



Imaging results











Linguistic processing

[✓ [, _[⊨	/	[, , , ,	
(1)	_ M , ,[,	11	-28, 40, -2	3.3
	, ' <u>(</u> ,	23, 2 , 30	-2, -60, 12	3.68
	باط بابا]ر 🚽	40	-38, -48, 54	3.70
	Insula	13	-26, 22, 8	4.62
	Anterior [,	24, 25	14, 24, -2	5.1
	Middle frontal gyrus	. 11, 47	14, 24, -2	5.1
	Middle frontal gyrus Anterior cingulate , [[] ,	24, 25	14, 24, -2	5.1
	, , 4, Š	23, 2	-2, -60, 12	3.68
		17, 18	4, -84, 8	3.82
J (2)	2) Inferior frontal gyrus	47	-22, 34, -4	4.16
	Middle frontal gyrus	11	-22, 34, -4	4.16
	Superior frontal gyrus	8	8, 4, 52	4.13
	Medial frontal gyrus	6	8, 4, 52	4.1
	Posterior cingulate	24, 25	8, 4, 52	4.1
	Precentral gyrus	4,6	-46, -30, 48	4.3
	Postcentral gyrus	1,3	-46, -30, 48	4.3
	Inferior parietal lobule	40	-46, -30, 48	4.3
	Superior parietal lobule	7	-24, -50, 52	4.
	Precuneus	7	-24, -50, 52	4.
	Superior frontal gyrus	8	8, 4, 52	4.1
	Superior frontal gyrus Medial frontal gyrus Posterior cingulate Anterior cingulate	6, 32	8, 4, 52	4.1
	Posterior cingulate	24	8, 4, 52	4.1
	Anterior cingulate	24, 25	18, 28, 2	4
-	· ,	24 -10, 56, -4	-10, 56, -4	4.1
	, <u> </u>	13	-34, 0, 12	3.70
– ۲	[4	-38, -20, 54	2.85
		3	-44, -28, 50	2.1
			-12, -58, 60	2.83

General discussion





[[/], "[»	/	[, , , ,	•
--------------	---	----------	---

