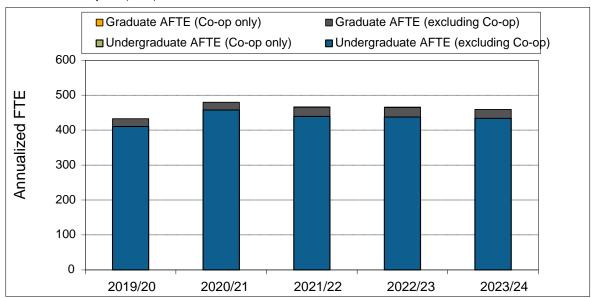
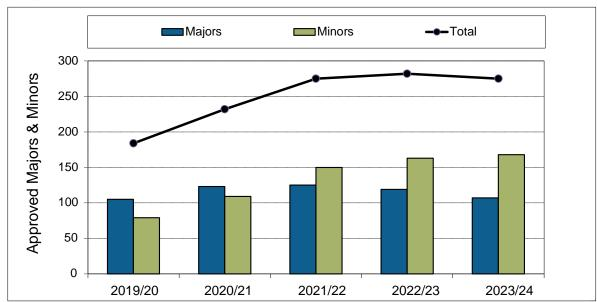


#### 1. Annualized Activity FTE (AFTE) Enrolment



#### 2. Majors and Minors



3. Annualized Graduate Headcount

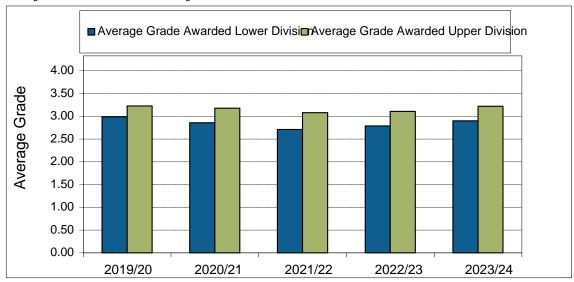
4. Gender Distribution (% Women)

7. Time to SFU Bachelor Degree Completion

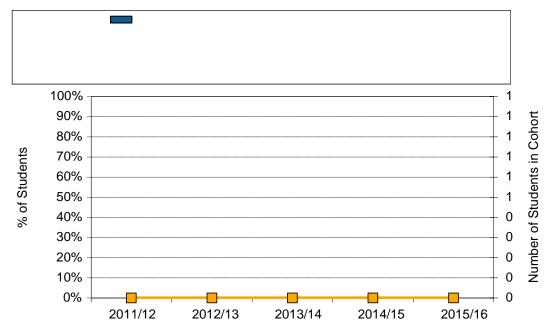
8. Time to Graduate Degree Completion



#### 9. Average Grade Awarded for PHIL Undergraduate Courses

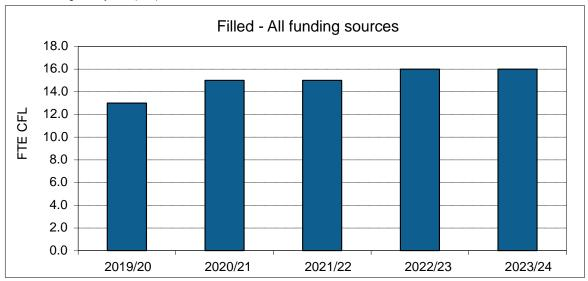


#### 10. Graduate Retention Statistics: Doctorates

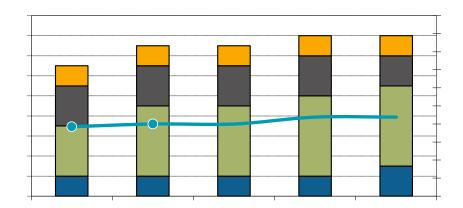


11. Graduate Retention Statistics: Masters

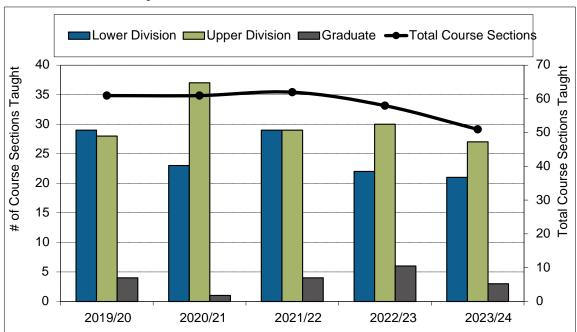
#### 12. FTE Continuing Faculty Line (CFL)



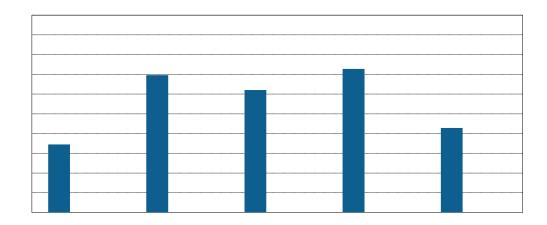
#### 13. FTE CFL by Rank



#### 16. Number of Course Sections Taught



#### 17. % of Course Sections Taught by CFL



18. Average Class Size

19. FTE Support Staff

20.	PHIL Academic Exper	nditures (\$ 000)			
21.	I. PHIL Original Budget (\$ 000)				

## **Academic Information Report**

22. PHIL Research Grants and Contracts (\$ 000)

Financial Ratios:

