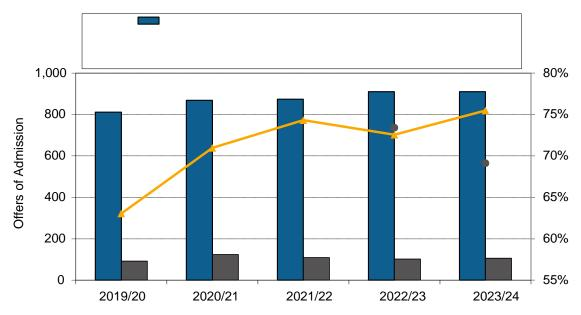
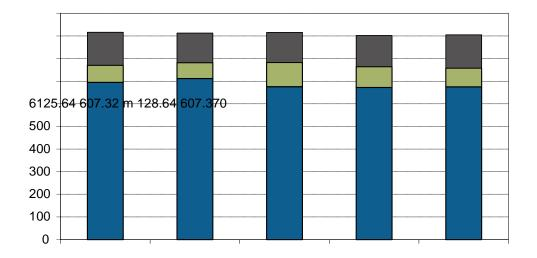


2. Admissions



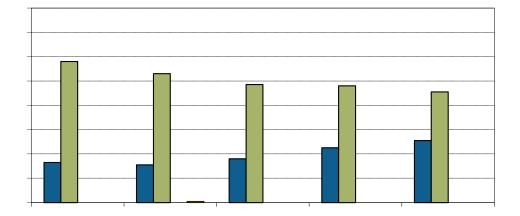
3. Annualized Activity FTE (AFTE) Enrolment



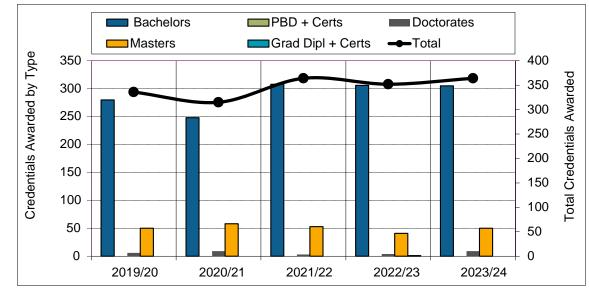
4. Program FTE

5. Undergraduate Headcount

6. Annualized Graduate Headcount

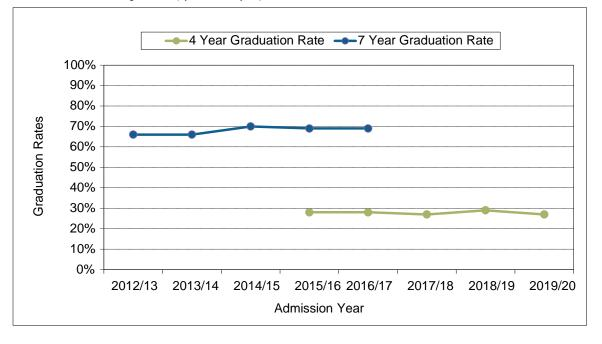






9. Credentials Awarded

10. Graduation Rates - Undergraduates (by admission year)



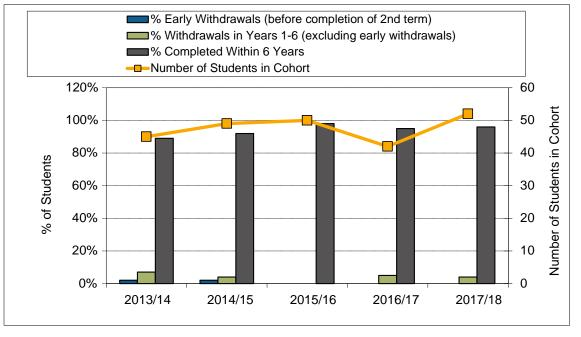
13. Average Grade Awarded for HSCI Undergraduate Courses

15. Undergraduate Retention Rates

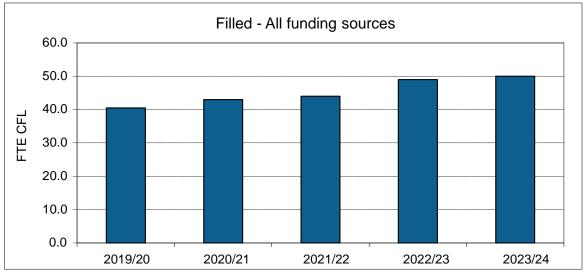
16. Graduate Retention Statistics: Doctoral



17. Graduate Retention Statistics: Masters



18. FTE Continuing Faculty Line (CFL)

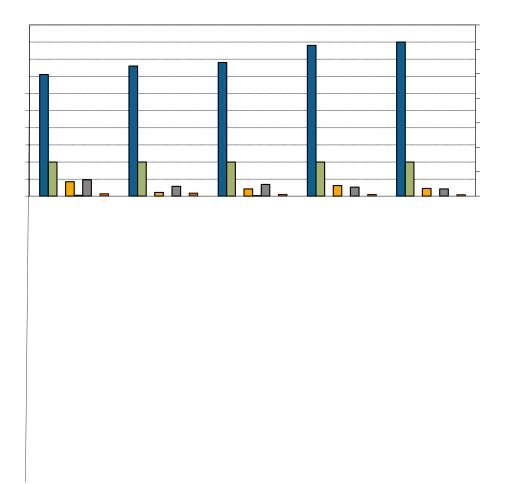


FTE CFL by Rank Professors Assoc. Prof. Asst. Prof. + Instr. 100% 60.0 90% 50.0 80% Filled FTE CFL 70% 40.0 % Women 60% 30.0 50% \bigcirc 40% \bigcirc \bigcirc 20.0 30% 20% 10.0 10% 0.0 -0% 2019/20 2020/21 2021/22 2022/23 2023/24

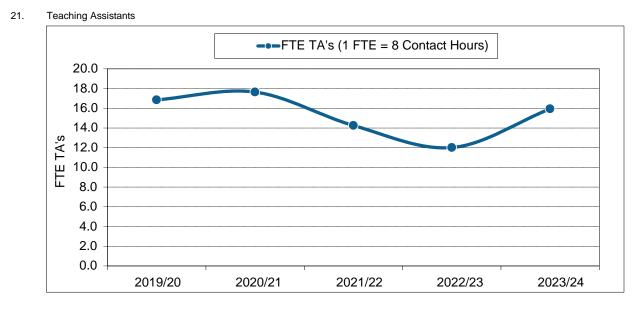
Academic Information Report - Faculty of Health Sciences

20. Full-Time Teaching Equivalent Resources

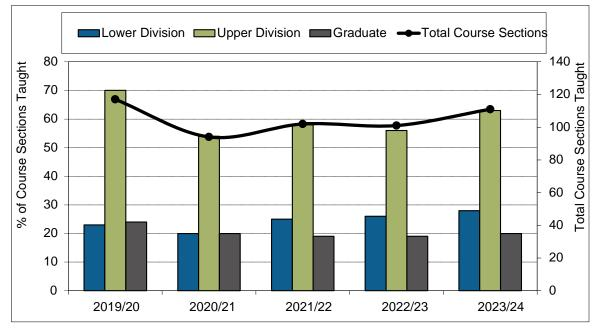
19.



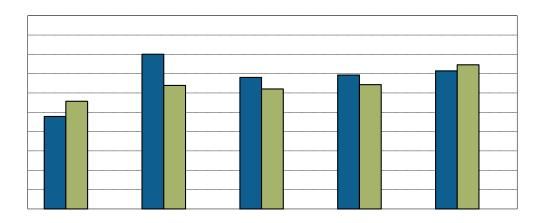




22. Number of Course Sections Taught

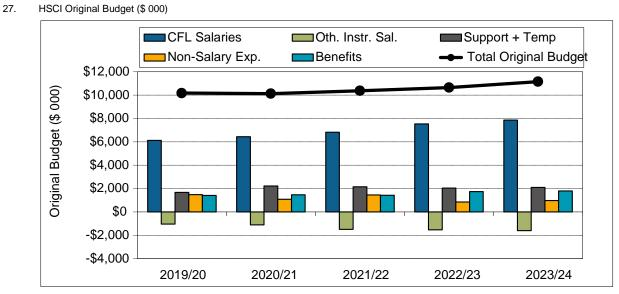


23. % of Course Sections Taught by CFL

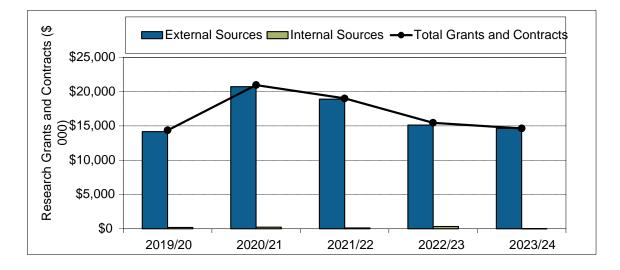


24. Average Class Size



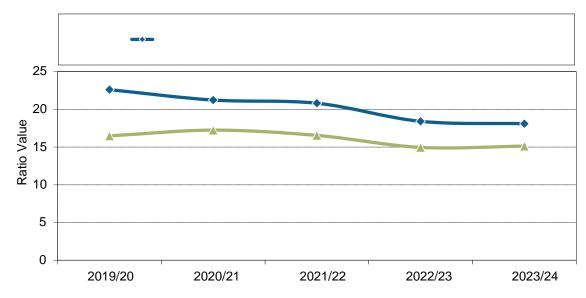


28. HSCI Research Grants and Contracts (\$ 000)



RATIOS:

AFTE Enrolment Ratios:



Financial Ratios: