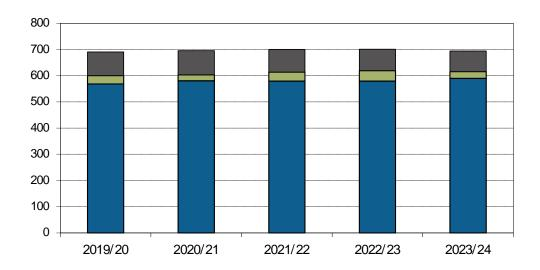
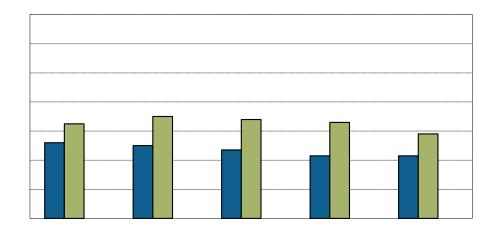
1. Annualized Activity FTE (AFTE) Enrolment

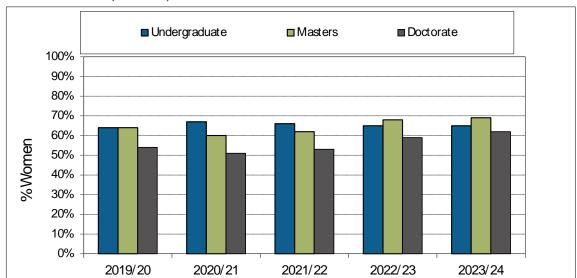


2. Majors and Minors

3. Annualized Graduate Headcount



4. Gender Distribution (% Women)



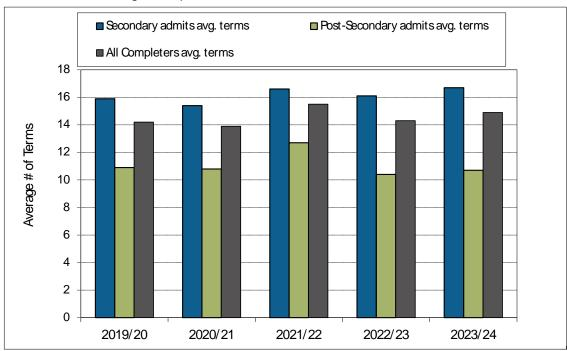
_

5. Co-op Education Placements

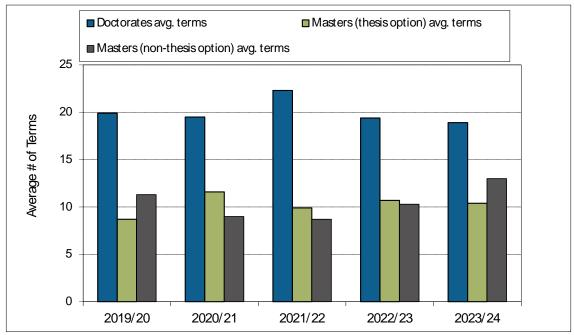
6. Credentials Awarded



7. Time to SFU Bachelor Degree Completion

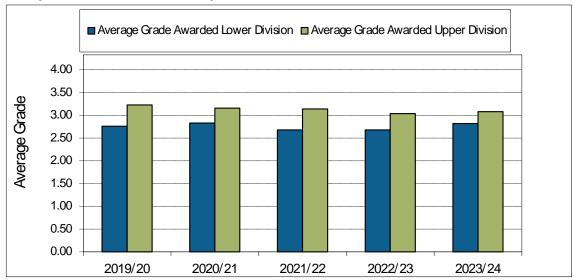


8. Time to Graduate Degree Completion





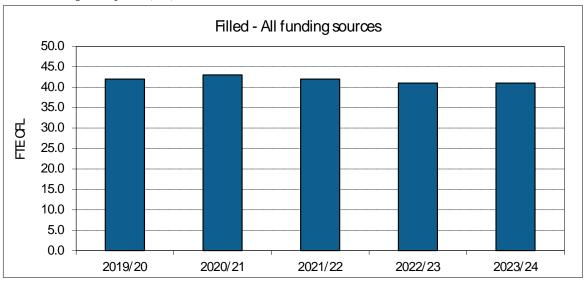
9. Average Grade Awarded for BISC Undergraduate Courses



10. Graduate Retention Statistics: Doctorates

11. Graduate Retention Statistics: Masters

12. FTE Continuing Faculty Line (CFL)

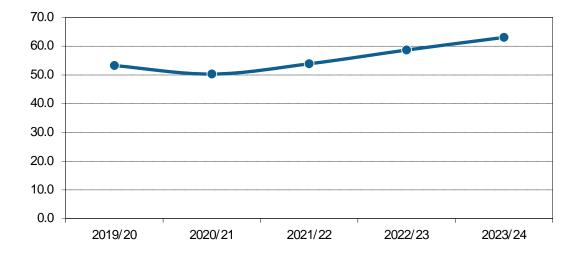


13. FTE CFL by Rank

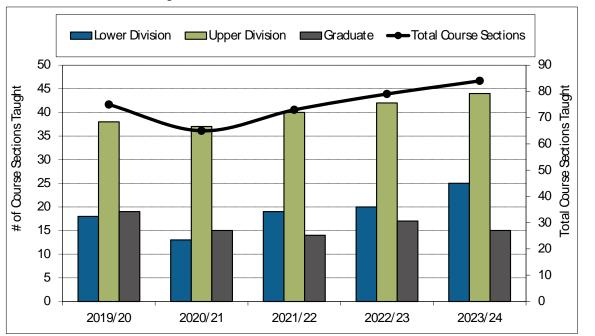


14. Full-Time Teaching Equivalent Resources

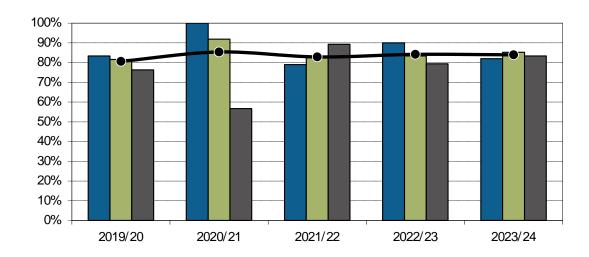
15. Teaching Assistants



16. Number of Course Sections Taught



17. % of Course Sections Taught by CFL



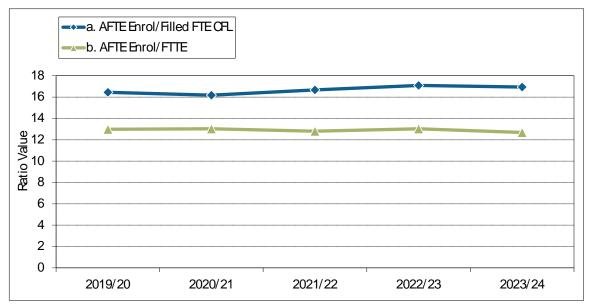
20. BISC Academic Expenditures (\$ 000)

21. BISC Original Budget (\$ 000)

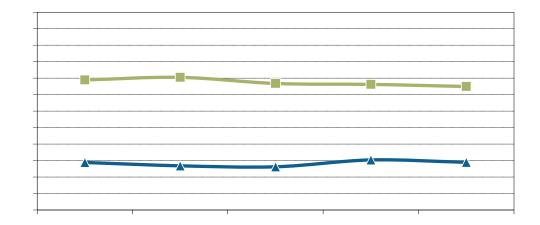
22. BISC Research Grants and Contracts (\$ 000)

RATIOS:

AFTE Enrolment Ratios:



Financial Ratios:





Financial Ratios:

