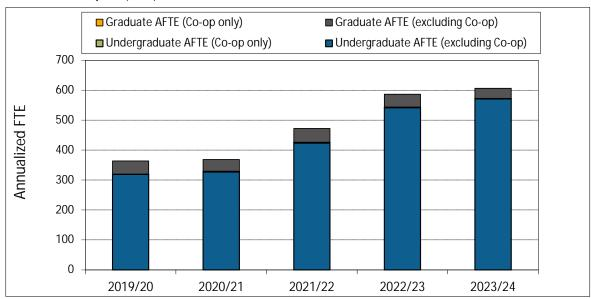
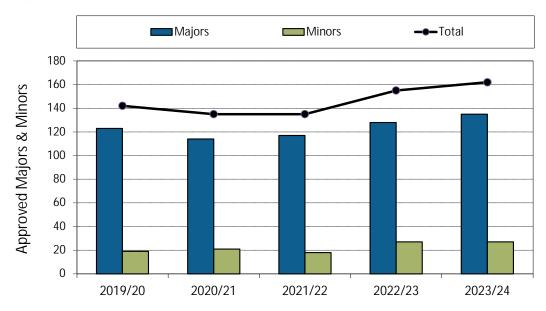
### 1. Annualized Activity FTE (AFTE) Enrolment



#### 2. Majors and Minors

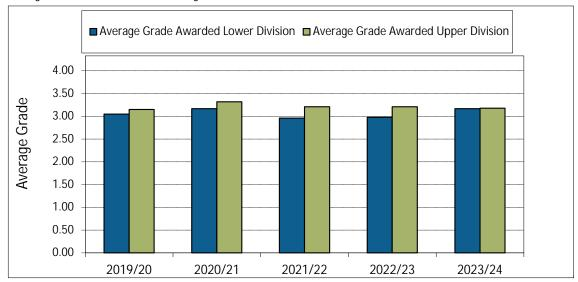


5. Co-op Education Placements

6. Credentials Awarded



#### 9. Average Grade Awarded for ARCH Undergraduate Courses

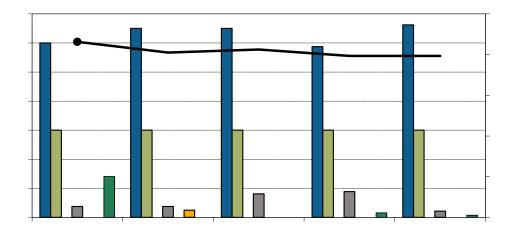


10. Graduate Retention Statistics: Doctorates

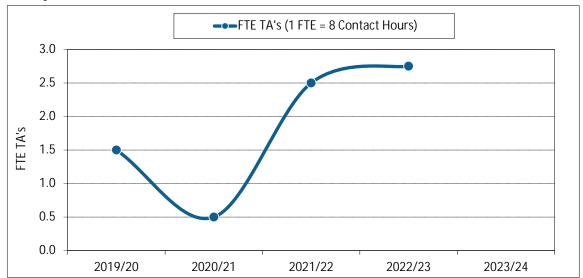
11. Graduate Retention Statistics: Masters

12. FTE Continuing Faculty Line (CFL)

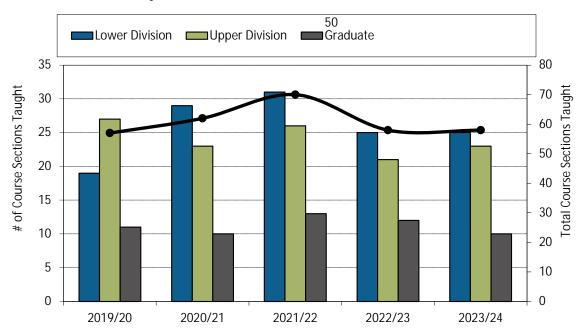
#### 14. Full-Time Teaching Equivalent Resources



### 15. Teaching Assistants

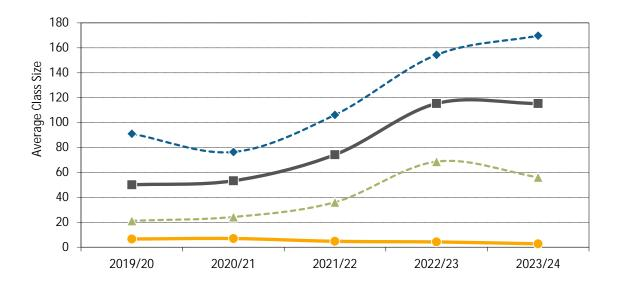


#### 16. Number of Course Sections Taught

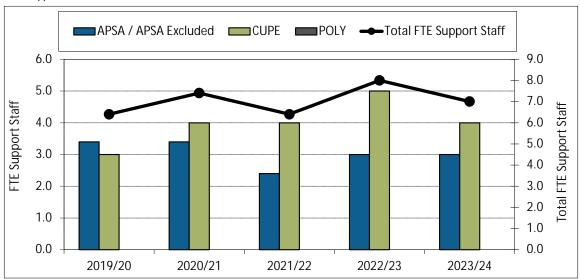


17. % of Course Sections Taught by CFL

### 18. Average Class Size



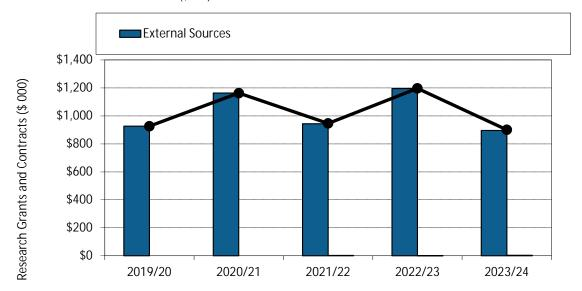
### 19. FTE Support Staff



20. ARCH Academic Expenditures (\$ 000)

21. ARCH Original Budget (\$ 000)

### 22. ARCH Research Grants and Contracts (\$ 000)



RATIOS:

Financial Ratios:

